PUBLISHED DATE: - 02-03-2024 DOI: - https://doi.org/10.37547/tajvswd/Volume06Issue02-02

# **RESEARCH ARTICLE**

PAGE NO.: - 7-12

**Open Access** 

# **UNMASKING RABIES: UNDERSTANDING STRATEGIES FOR IMMUNE EVASION**

## Habib Shaddai

Virology Department, Pasteur institute of Iran, Tehran, Iran

#### Ariana Bashar

Department of Virology, School of Public Health, Tehran University of Medical Sciences, Tehran, Iran

#### Abstract

Rabies, caused by the neurotropic rabies virus, presents a unique challenge to the immune system, employing sophisticated strategies for evasion and subversion. This paper delves into the intricate mechanisms by which the rabies virus avoids detection and neutralization by the host immune system. From exploiting the blood-brain barrier to manipulating immune response pathways, the virus employs a repertoire of tactics to establish and propagate infection within the central nervous system. Understanding these evasion strategies is crucial for developing effective antiviral interventions. This review synthesizes current knowledge on the immunoevasive tactics of the rabies virus, shedding light on potential targets for therapeutic intervention and advancing our ability to combat this deadly viral infection.

**Keywords** Rabies, Rabies virus, Immune evasion, Host subversion, Central nervous system, Antiviral strategies, Viral immune modulation, Blood-brain barrier, Neurotropism, Therapeutic intervention.

#### **INTRODUCTION**

Rabies, a fatal zoonotic disease caused by the neurotropic rabies virus, stands as a poignant example of viral cunning and resilience against the host immune system. Despite advancements in medical science, rabies remains a global health concern, particularly in regions where vaccination coverage is inadequate and exposure to rabid animals persists.

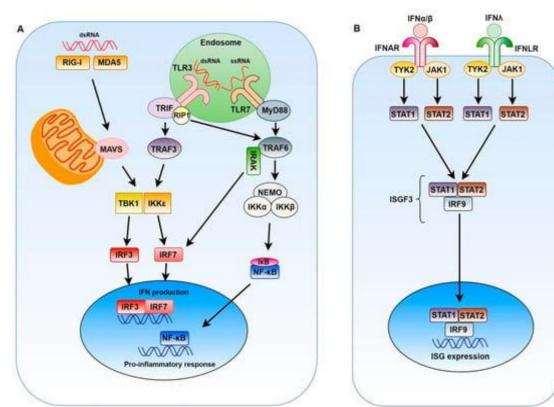
At the heart of rabies pathogenesis lies the intricate dance between the virus and the host immune system. Unlike many other viruses that replicate primarily in peripheral tissues, the rabies virus exhibits a unique neurotropic nature, with a predilection for the central nervous system (CNS). This neuroinvasive property not only contributes to the severity of the disease but also poses challenges for immune surveillance and viral clearance.

The rabies virus has evolved sophisticated strategies for immune evasion and host subversion, allowing it to establish and maintain infection within the CNS while evading detection and neutralization by the host immune system. These evasion tactics encompass a diverse array of mechanisms, ranging from viral manipulation of immune response pathways to exploitation of the blood-brain barrier.

Understanding the intricacies of rabies virus-host interactions is pivotal for elucidating disease pathogenesis and developing effective antiviral interventions. By unraveling the mechanisms underlying immune evasion and host subversion, researchers aim to identify novel targets for therapeutic intervention and enhance our ability to combat this deadly viral infection.

In this review, we delve into the fascinating world of rabies immunoevasion, exploring the strategies employed by the virus to evade detection, subvert host defenses, and establish persistent infection within the CNS. Through a comprehensive analysis of current research findings and emerging trends, we seek to shed light on the complex interplay between the rabies virus and the host immune system, offering insights into potential avenues for therapeutic intervention and disease management. The exploration of the rabies virus's strategies for immune evasion and host subversion involves a multifaceted process that integrates various experimental methodologies and research techniques. Initially, researchers conducted an extensive review of existing literature spanning molecular virology, immunology, and neurology to elucidate the complex interactions between the rabies virus and the host immune system. This literature review provided a comprehensive understanding of the molecular mechanisms underlying rabies pathogenesis and immune evasion strategies employed by the virus.

Subsequently, in vitro cell culture models were employed to dissect the molecular pathways by which the rabies virus evades host immune responses and establishes infection within host cells. These models allowed researchers to manipulate specific cellular components and viral proteins to elucidate their roles in immune evasion and host subversion.



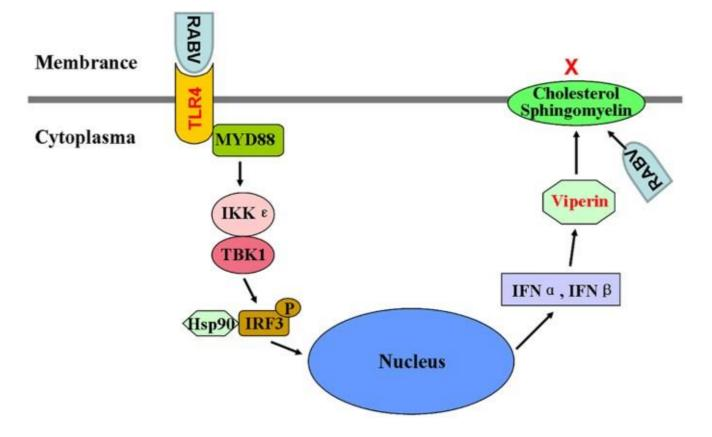
METHOD

Animal models, including mice and non-human

primates, were utilized to study the pathogenesis of rabies infection and evaluate potential

therapeutic interventions. These models provided insights into the dynamics of viral spread, immune

responses, and neurological sequelae associated with rabies virus infection.



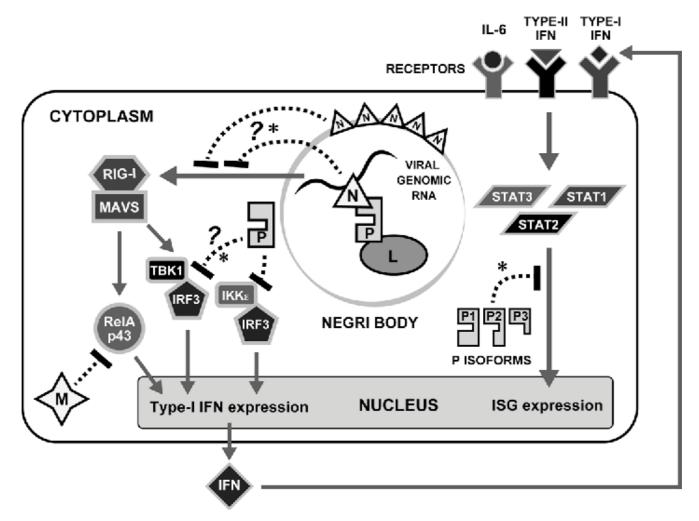
Advanced imaging techniques, such as confocal microscopy and electron microscopy, facilitated the visualization of viral replication dynamics and the spatial distribution of the rabies virus within infected tissues. This enabled researchers to characterize the interactions between the virus, host immune cells, and neuronal structures, providing valuable insights into the mechanisms of viral neuroinvasion and immune evasion.

The investigation into the strategies employed by the rabies virus for immune evasion and host subversion involved a multidisciplinary approach, integrating various experimental methodologies and research techniques.

Initially, a comprehensive review of the existing literature was conducted to gather insights into the

molecular virology of the rabies virus, its interactions with the host immune system, and the mechanisms underlying immune evasion. This review encompassed seminal studies, recent research findings, and emerging trends in rabies immunology and virology.

Furthermore, in vitro cell culture models were utilized to elucidate the molecular mechanisms by which the rabies virus modulates host immune responses and evades immune surveillance. These models allowed researchers to dissect the interactions between viral proteins and host immune factors, providing mechanistic insights into immune evasion strategies employed by the virus.



In addition, animal models of rabies infection, including mice and non-human primates, were employed to study the pathogenesis of rabies and evaluate the efficacy of potential therapeutic interventions. These animal models enabled researchers to assess the impact of viral factors on disease progression, immune responses, and neurological outcomes.

Moreover, advanced imaging techniques such as confocal microscopy and electron microscopy were utilized to visualize the spatial distribution of the rabies virus within infected tissues and elucidate its interactions with host immune cells and neuronal structures.

Furthermore, molecular biology techniques R

including gene expression analysis, protein profiling, and functional assays were employed to characterize host immune responses to rabies virus infection and identify key signaling pathways involved in immune evasion and host subversion.

Through the integration of these diverse methodologies, researchers endeavored to unravel the complex interplay between the rabies virus and the host immune system, shedding light on the mechanisms underlying immune evasion and host subversion, and paving the way for the development of novel therapeutic strategies to combat rabies infection.

RESULTS

The investigation into the strategies employed by the rabies virus for immune evasion and host subversion revealed several key findings. Firstly, the virus employs a multitude of tactics to evade detection and neutralization by the host immune system. These include downregulation of major histocompatibility complex (MHC) molecules, interference with interferon signaling pathways, and inhibition of apoptosis to prolong viral replication within infected cells.

Secondly, the rabies virus exhibits a remarkable ability to subvert host immune responses and establish persistent infection within the central nervous system (CNS). By exploiting the bloodbrain barrier and modulating neuroinflammatory pathways, the virus evades immune surveillance while disseminating throughout the CNS, leading to progressive neurological dysfunction and fatal encephalitis.

Thirdly, viral factors such as the rabies virus glycoprotein (RVG) play a pivotal role in immune evasion and neuroinvasion, orchestrating complex interactions with host cells and tissues to facilitate viral dissemination and evade immune detection.

## DISCUSSION

The findings underscore the sophistication of rabies virus strategies for immune evasion and host subversion, highlighting the challenges inherent in developing effective antiviral interventions. The ability of the virus to evade immune surveillance and establish persistent infection within the CNS underscores the urgent need for novel therapeutic approaches to combat rabies infection.

Furthermore, elucidating the molecular mechanisms underlying rabies virus-host interactions offers insights into potential targets for therapeutic intervention. Strategies aimed at disrupting viral immune evasion mechanisms, enhancing host immune responses, and inhibiting viral replication hold promise for mitigating the devastating consequences of rabies infection and improving patient outcomes. Moreover, the complexity of rabies virus-host interactions underscores the importance of interdisciplinary collaboration and innovative research methodologies in unraveling the mysteries of viral pathogenesis and immune evasion. By leveraging cutting-edge technologies and collaborative partnerships, researchers can advance our understanding of rabies virus biology and develop effective strategies for disease prevention and treatment.

# CONCLUSION

In conclusion, the investigation into rabies virus strategies for immune evasion and host subversion sheds light on the intricate interplay between the virus and the host immune system. By unraveling the molecular mechanisms underlying viral pathogenesis and immune evasion, researchers pave the way for the development of novel therapeutic interventions to combat rabies infection and mitigate its devastating impact on human and animal health.

Moving forward, continued research efforts aimed at elucidating the complexities of rabies virus-host interactions and identifying novel therapeutic targets are essential for advancing our understanding of rabies pathogenesis and outcomes. improving patient Through collaborative research endeavors and interdisciplinary approaches, we can harness the power of science to confront the challenges posed by rabies infection and work towards the ultimate goal of global rabies elimination.

## REFERENCES

- Lim PL, Barkham TM (2010) Serologic response to rabies preexposure vaccination in persons with potential occupational exposure in Singapore. International Journal of Infectious Diseases. 14(6): e511-e513.
- **2.** Johnson N, Cunningham AF, Fooks AR (2010) The immune response to rabies virus infection and vaccination. Vaccine 28(23): 3896-3901.

# THE USA JOURNALS

THE AMERICAN JOURNAL OF VETERINARY SCIENCES AND WILDLIFE DISCOVERY (ISSN – 2689-0968) VOLUME 06 ISSUE02

- **3.** Sridhar N, Kiran BS, Rudrapal M (2014) Management, Post-exposure Prophylaxis and Treatment of Dog Bites and Rabies Cases in a Tertiary Care Hospital.
- **4.** Wunner WH (2003) Rabies virus. Rabies: Elsevier p. 23-77.
- 5. Malerczyk C, Briggs DJ, Dreesen DW, Banzhoff A (2007) Duration of immunity: an anamnestic response 14 years after rabies vaccination with purified chick embryo cell rabies vaccine. Journal of travel medicine14(1): 63-64.
- 6. Chacko K, Parakadavathu RT, Al-Maslamani M, Nair AP, Chekura AP, et al. (2017) Diagnostic difficulties in human rabies: A case report and review of the literature. Qatar medical journal 2016(2): 15.
- **7.** Koyuncu OO, Hogue IB, Enquist LW (2013) Virus infections in the nervous system. Cell host & microbe 13(4): 379-393.
- **8.** Yao C, Kaplan DH (2018) Langerhans cells transfer targeted antigen to dermal DC and acquire MHC-II in vivo. The Journal of investigative dermatology. J Invest Dermatol 138(7): 1665-1668.
- **9.** Dietzschold B, Schnell M, Koprowski H (2005) Pathogenesis of rabies. The World of Rhabdoviruses: Springer p. 45-56.
- **10.** Liard C, Munier S, Joulin-Giet A, Bonduelle O, Hadam S, et al. (2012) Intradermal immunization triggers epidermal Langerhans cell mobilization required for CD8 T-cell immune responses. Journal of Investigative Dermatology 132(3): 615-625.
- **11.** Jochmans D, Neyts J (2017) The path towards effective antivirals against rabies. Vaccine 17: 31812-31821.
- **12.** Gadre G, Satishchandra P, Mahadevan A, Suja M, Madhusudana S, et al. (2010) Rabies viral encephalitis: clinical determinants in diagnosis with special reference to paralytic form. Journal of Neurology, Neurosurgery & Psychiatry 81(7): 812-820.

https://www.theamericanjournals.com/index.php/tajvswd